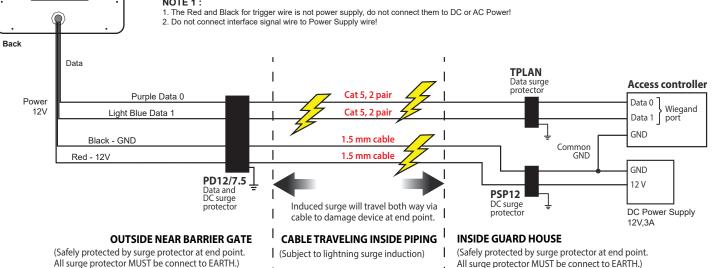


Interface wire color code (You can find it at the back of the reader):



NOTE 1:



1. Installation Guide

0

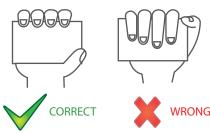
0

0

0



2. Correct way to hold RFID card



3. Distance between windscreen and card



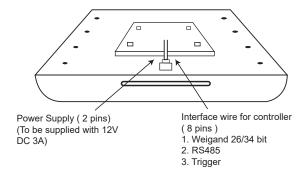
Best distance between car windscreen and card minimum 10mm clearance Card should not attach directly to the windscreen surface

4. Installation Tips

- 1. Reading range may become short if used on premium solar film with heavy metal element such as Vkool or 3M. Reading range might also be affected by interference from surrounding enviroment.
- 2. Wiegand data wiring length shall be less than 5 meter.
- 3. Please use 1.5 mm cable for 12V DC power. DC voltage will decrease if cable is too long. Reader will beep if the voltage supplied is less than 9V.
- 4. By default, reader will only read the same card after 5 sec. Please test continuous reading with at least 2 different cards.

Front MAG

Back Bottom



5. Surge protection

- a) AR300U installed outdoor is subject to damaged by lightning surge. It is compulsary to install data and power surge protector as shown in wiring diagram.
- b) Good Earth connection onto the metal pole and all metal housing will give extra protection against damage by lightning surge.